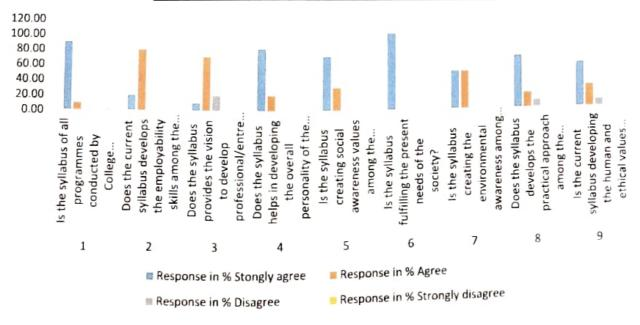
Academic Year 2017-18

Feedback analysis:

| C | | | Respon | se in % | |
|------------|--|----------------|--------|----------|-------------------|
| Sr. No. | Evaluation Points | Strongly agree | Agree | Disagree | Strongly disagree |
| 1 | Is the syllabus of all programmes conducted by College communicated to the stakeholders of the Institution? | 90.00 | 10.00 | 0.00 | 0.00 |
| 2 | Does the current syllabus develops the employability skills among the students? | 20.00 | 80.00 | 0.00 | 0.00 |
| 3 | Does the syllabus provides the vision to develop professional/entrepreneurship skills/ business values among students? | 10.00 | 70.00 | 20.00 | 0.00 |
| 4 | Does the syllabus helps in developing the overall personality of the students? | 80.00 | 20.00 | 0.00 | 0.00 |
| 5 | Is the syllabus creating social awareness values among the students? | 70.00 | 30.00 | 0.00 | 0.00 |
| 6 | Is the syllabus fulfilling the present needs of the society? | 100.00 | 0.00 | 0.00 | 0.00 |
| 7 | Is the syllabus creating the environmental awareness among the students? | 50.00 | 50.00 | 0.00 | 0.00 |
| 8 | Does the syllabus develops the practical approach among the students? | 70.00 | 20.00 | 10.00 | 0.00 |
| 9 | Is the current syllabus developing the human and ethical values among the students? | 60.00 | 30.00 | 10.00 | 0.00 |

Feedback analysis chart:

EMPLOYER/INDUSTRY FEEDBACK 2017-18



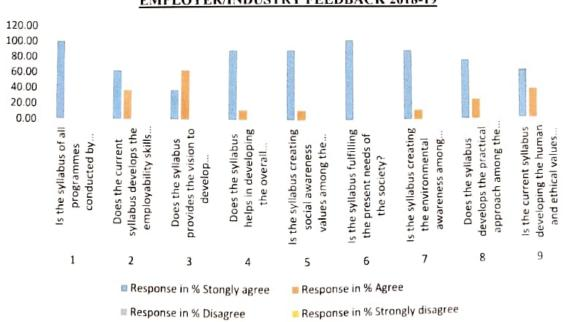
Academic Year 2018-19

Feedback analysis:

| | | Response in % | | | | | |
|------------|--|----------------|-------|----------|----------------------|--|--|
| Sr. No. | Evaluation Points | Strongly agree | Agree | Disagree | Strongly disagree | | |
| 1 | Is the syllabus of all programmes conducted by College communicated to the stakeholders of the Institution? | 100.00 | 0.00 | 0.00 | 0.00 | | |
| 2 | Does the current syllabus develops the employability skills among the students? | 62.50 | 37.50 | 0.00 | 0.00 | | |
| 3 | Does the syllabus provides the vision to develop professional/entrepreneurship skills/ business values among students? | 37.50 | 62.50 | 0.00 | 0.00 | | |
| 4 | Does the syllabus helps in developing the overall personality of the students? | 87.50 | 12.50 | 0.00 | 0.00 | | |
| 5 | Is the syllabus creating social awareness values among the students? | 87.50 | 12.50 | 0.00 | 0.00 | | |
| 6 | Is the syllabus fulfilling the present needs of the society? | 100.00 | 0.00 | 0.00 | 0.00 | | |
| 7 | Is the syllabus creating the environmental awareness among the students? | 87.50 | 12.50 | 0.00 | 0.00 | | |
| 8 | Does the syllabus develops the practical approach among the students? | 75.00 | 25.00 | 0.00 | 0.00 | | |
| 9 | Is the current syllabus developing the human and ethical values among the students? | 62.50 | 37.50 | 0.00 | 0.00 | | |

Feedback analysis chart:

EMPLOYER/INDUSTRY FEEDBACK 2018-19



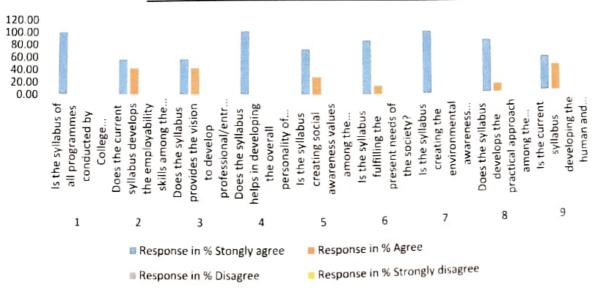
Academic Year 2019-20

Feedback analysis:

| | | | Resp | onse in % | |
|------------|--|----------------|-------|-----------|----------------------|
| Sr. No. | Evaluation Points | Strongly agree | Agree | Disagree | Strongly disagree |
| l. | Is the syllabus of all programmes conducted by College communicated to the stakeholders of the Institution? | 100.00 | 0.00 | 0.00 | 0.00 |
| 2 | Does the current syllabus develops the employability skills among the students? | 57.14 | 42.86 | 0.00 | 0.00 |
| 3 | Does the syllabus provides the vision to develop professional/entrepreneurship skills/ business values among students? | 57.14 | 42.86 | 0.00 | 0.00 |
| 4 | Does the syllabus helps in developing the overall personality of the students? | 100.00 | 0.00 | 0.00 | 0.00 |
| 5 | Is the syllabus creating social awareness values among the students? | 71.43 | 28.57 | 0.00 | 0.00 |
| 6 | Is the syllabus fulfilling the present needs of the society? | 85.71 | 14.29 | 0.00 | 0.00 |
| 7 | Is the syllabus creating the environmental awareness among the students? | 100.00 | 0.00 | 0.00 | 0.00 |
| 8 | Does the syllabus develops the practical approach among the students? | 85.71 | 14.29 | 0.00 | 0.00 |
| 9 | Is the current syllabus developing the human and ethical values among the students? | 57.14 | 42.86 | 0.00 | 0.00 |

Feedback analysis chart:

EMPLOYER/INDUSTRY FEEDBACK 2019-20



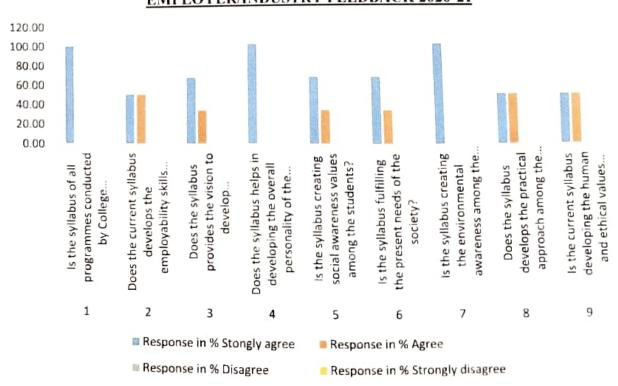
Academic Year 2020-21

Feedback analysis:

| rec | edback analysis. | Response in % | | | | |
|------------|--|----------------|-------|----------|----------------------|--|
| Sr. No. | Evaluation Points | Strongly agree | Agree | Disagree | Strongly disagree | |
| 1 | Is the syllabus of all programmes conducted by College communicated to the stakeholders | 100.00 | 0.00 | 0.00 | 0.00 | |
| 2 | of the Institution? Does the current syllabus develops the employability skills among the students? | 50.00 | 50.00 | 0.00 | 0.00 | |
| 3 | Does the syllabus provides the vision to develop professional/entrepreneurship skills/ business values among students? | 66.67 | 33.33 | 0.00 | 0.00 | |
| 4 | Does the syllabus helps in developing the overall personality of the students? | 100.00 | 0.00 | 0.00 | 0.00 | |
| 5 | Is the syllabus creating social awareness values among the students? | 66.67 | 33.33 | 0.00 | 0.00 | |
| 6 | Is the syllabus fulfilling the present needs of the society? | 66.67 | 33.33 | 0.00 | 0.00 | |
| 7 | Is the syllabus creating the environmental awareness among the students? | 100.00 | 0.00 | 0.00 | 0.00 | |
| 8 | Does the syllabus develops the practical approach among the students? | 50.00 | 50.00 | 0.00 | 0.00 | |
| 9 | Is the current syllabus developing the human and ethical values among the students? | 50.00 | 50.00 | 0.00 | 0.00 | |

Feedback analysis chart:

EMPLOYER/INDUSTRY FEEDBACK 2020-21



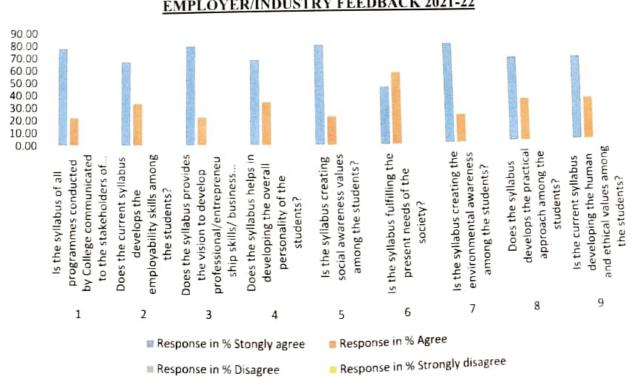
Academic Year 2021-22

Feedback analysis:

| | | Response in % | | | | | |
|------------|---|----------------|-------|----------|----------------------|--|--|
| Sr. No. | Evaluation Points | Strongly agree | Agree | Disagree | Strongly disagree | | |
| 1 | of the Institution? | | 22.22 | 0.00 | 0.00 | | |
| 2 | Does the current syllabus develops the employability skills among the students? | 66.67 | 33.33 | 0.00 | 0.00 | | |
| 3 | Does the syllabus provides the vision to develop professional/entrepreneurship skills/business values among students? | 77.78 | 22.22 | 0.00 | 0.00 | | |
| 4 | Does the syllabus helps in developing the overall personality of the students? | 66.67 | 33.33 | 0.00 | 0.00 | | |
| 5 | Is the syllabus creating social awareness values among the students? | 77.78 | 22.22 | 0.00 | | | |
| 6 | Is the syllabus fulfilling the present needs of the society? | 44.44 | 55.56 | 0.00 | 0.00 | | |
| 7 | Is the syllabus creating the environmental awareness among the students? | 77.78 | 22.22 | 0.00 | 0.00 | | |
| 8 | Does the syllabus develops the practical approach among the students? | 66.67 | 33.33 | 0.00 | 0.00 | | |
| 9 | Is the current syllabus developing the human and ethical values among the students? | 66.67 | 33.33 | 0.00 | 0.00 | | |

Feedback analysis chart:

EMPLOYER/INDUSTRY FEEDBACK 2021-22

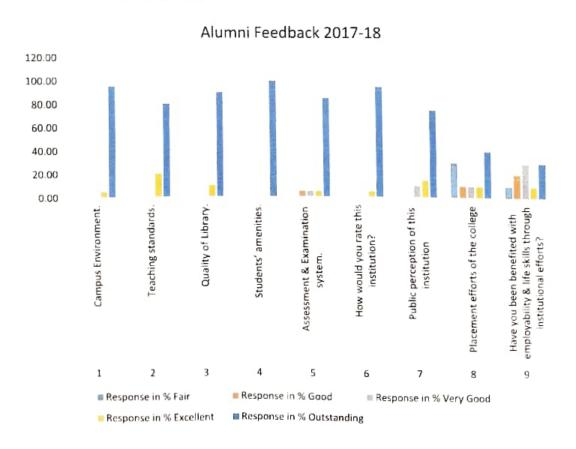


ALUMNI FEEDBACK

Academic Year 2017-18

Feedback analysis:

| Sr. | | | | Response in | 1 % | | |
|-----|---|-------|-------|--------------|-----------|-------------|--|
| No. | Evaluation Points | Fair | Good | Very Good | Excellent | Outstanding | |
| 1 | Campus Environment. | 0.00 | 0.00 | 0.00 | 5.00 | 95.00 | |
| 2 | Teaching standards. | 0.00 | 0.00 | 0.00 | 20.00 | 80.00 | |
| 3 | Quality of Library. | 0.00 | 0.00 | 0.00 | 10.00 | 90.00 | |
| 4 | Students' amenities. | 0.00 | 0.00 | 0.00 | 0.00 | 100.00 | |
| 5 | Assessment & Examination system. | 0.00 | 5.00 | 5.00 | 5.00 | 85.00 | |
| 6 | How would you rate this institution? | 0.00 | 0.00 | 0.00 | 5.00 | 95.00 | |
| 7 | Public perception of this institution | 0.00 | 0.00 | 10.00 | 15.00 | 75.00 | |
| 8 | Placement efforts of the college | 30.00 | 10.00 | 10.00 | 10.00 | 40.00 | |
| 9 | Have you been benefited with employability & life skills through institutional efforts? | 10.00 | 20.00 | 30.00 | 10.00 | 30.00 | |



- 1. The students' assessment pattern was taken care of.
- 2. The promotion of the college was done by taking various initiatives which was decided by the Managing Committee.
- 3. Sessions were planned to develop the Employability & Life skills of the student.

Principal

A.B.V.M. Agrawal Jatiya Rosh's Ghanshyamdas Jalan College of Science, Commerce & Arts.

Upper Govind Nagar, Malad-E, Mumbai-400 097.



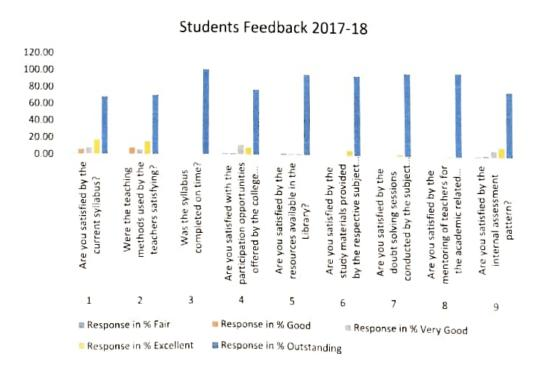
STUDENTS FEEDBACK

(Academic performance & Ambience of the institution)

Academic Year 2017-18

Feedback analysis:

| Sr. | | | | Respons | se in % | |
|-----|--|------|------|--------------|-----------|-------------|
| No | Evaluation Points | Fair | Good | Very Good | Excellent | Outstanding |
| 1 | Are you satisfied by the current syllabus? | 1.17 | 5.84 | 7.39 | 17.51 | 68.09 |
| 2 | Were the teaching methods used by the teachers satisfying? | 0.78 | 7.78 | 5.84 | 15.56 | 70.04 |
| 3 | Was the syllabus completed on time? | 0.00 | 0.00 | 0.00 | 0.00 | 100.00 |
| 4 | Are you satisfied with the participation opportunities offered by the college during academic and teaching activities? | 1.95 | 1.95 | 11.67 | 8.17 | 76.26 |
| -5 | Are you satisfied by the resources available in the Library? | 0.00 | 1.95 | 1.56 | 1.95 | 94.55 |
| 6 | Are you satisfied by the study materials provided by the respective subject teacher? | 0.00 | 0.00 | 0.39 | 6.23 | 93.39 |
| 7 | Are you satisfied by the doubt solving sessions conducted by the subject teachers? | 0.00 | 0.00 | 0.00 | 2.72 | 97.28 |
| 8 | Are you satisfied by the mentoring of teachers for the academic related issues? | 0.00 | 0.00 | 0.00 | 1.17 | 98.83 |
| 9 | Are you satisfied by the internal assessment pattern? | 1.17 | 1.95 | 7.78 | 11.67 | 77.43 |



- 1. The teachers were requested to enhance the teaching pattern.
- 2. More copies of Text Book were ordered in the Library.
- 3. The internal assessment pattern was enhanced by taking regular class tests.

Principal

A.B.V.M. Agrawal Jatlya Kosa's
Ghanshyamdas Jalan College of
Science, Commerce & Arts.
Upper Govind Nagar.

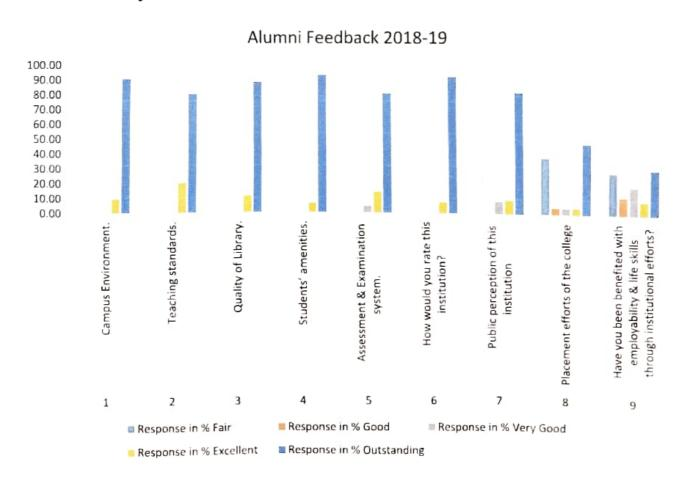
Malad-E, Mumbai-400 097.

ALUMNI FEEDBACK

Academic Year 2018-19

Feedback analysis:

| Sr. | | Response in % | | | | | | |
|-----|---|---------------|-------|--------------|-----------|-------------|--|--|
| No. | Evaluation Points | Fair | Good | Very Good | Excellent | Outstanding | | |
| 1 | Campus Environment. | 0.00 | 0.00 | 0.00 | 9.52 | 90.48 | | |
| 2 | Teaching standards. | 0.00 | 0.00 | 0.00 | 20.00 | 80.00 | | |
| 3 | Quality of Library. | 0.00 | 0.00 | 0.00 | 11.43 | 88.57 | | |
| 4 | Students' amenities. | 0.00 | 0.00 | 0.00 | 6.67 | 93.33 | | |
| 5 | Assessment & Examination system. | 0.00 | 0.00 | 4.76 | 14.29 | 80.95 | | |
| 6 | How would you rate this institution? | 0.00 | 0.00 | 0.00 | 7.62 | 92.38 | | |
| 7 | Public perception of this institution | 0.00 | 0.00 | 8.57 | 9.52 | 81.90 | | |
| 8 | Placement efforts of the college | 38.10 | 4.76 | 4.76 | 4.76 | 47.62 | | |
| 9 | Have you been benefited with employability & life skills through institutional efforts? | 28.57 | 12.38 | 19.05 | 9.52 | 30.48 | | |



- 1. The internal assessment of the students was done by taking class tests.
- 2. The promotion of the college was done by taking various initiatives which was decided by the Managing Committee.
- 3. Sessions were planned to develop the Employability & Life skills of the student.

4. Placement Cell approached different companies for students' placement.

Principal

A.B.V.M. Agrawal Jatiya Kosh's Ghanshyamdas Jalan College of Science, Commerce & Arts.

Upper Govind Nagar, Malad-E, Mumbai-400 097.



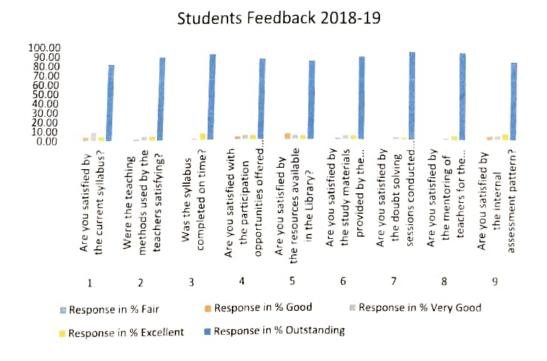
STUDENTS FEEDBACK

(Academic performance & Ambience of the institution)

Academic Year 2018-19

Feedback analysis:

| Sr. | | | | Respo | nse in % | nse in % | | |
|-----|--|------|------|--------------|-----------|-------------|--|--|
| No. | Evaluation Points | Fair | Good | Very Good | Excellent | Outstanding | | |
| 1 | Are you satisfied by the current syllabus? | 0.00 | 4.31 | 9.57 | 4.78 | 81.34 | | |
| 2 | Were the teaching methods used by the teachers satisfying? | 0.00 | 1.91 | 4.78 | 4.78 | 88.52 | | |
| 3 | Was the syllabus completed on time? | 0.00 | 0.00 | 1.91 | 7.18 | 90.91 | | |
| 4 | Are you satisfied with the participation opportunities offered by the college during academic and teaching activities? | 0.48 | 3.83 | 4.78 | 4.78 | 86.12 | | |
| 5 | Are you satisfied by the resources available in the Library? | 0.00 | 6.70 | 4.78 | 4.78 | 83.73 | | |
| 6 | Are you satisfied by the study materials provided by the respective subject teacher? | 0.00 | 1.91 | 4.78 | 4.78 | 88.52 | | |
| 7 | Are you satisfied by the doubt solving sessions conducted by the subject teachers? | 0.00 | 0.00 | 3.35 | 2.87 | 93.78 | | |
| 8 | Are you satisfied by the mentoring of teachers for the academic related issues? | 0.00 | 0.00 | 1.91 | 4.78 | 93.30 | | |
| 9 | Are you satisfied by the internal assessment pattern? | 0.00 | 4.31 | 4.78 | 7.18 | 83.73 | | |



- 1. Intensive coaching was given to the students with the regular lectures.
- 2. Interactive sessions were planned.

Principal A.B.V.M. Agrawal Jatiya Kosh's Ghanshyamdas Jalan College of

Science, Commerce & Arts. Upper Govind Nagar,

Malad-E. Mumbai-400 097.



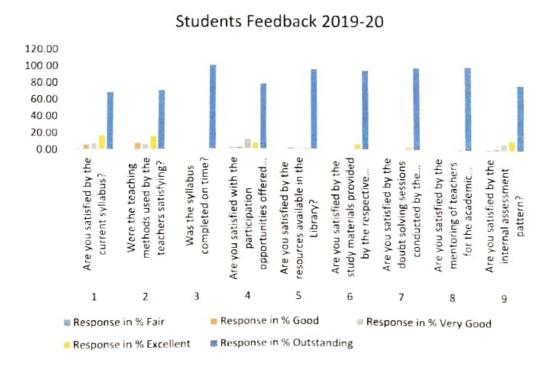
STUDENTS FEEDBACK

(Academic performance & Ambience of the institution)

Academic Year 2019-20

Feedback analysis:

| _ | | | Response in % | | | | |
|------------|--|------|---------------|--------------|-----------|-------------|--|
| Sr. No. | Evaluation Points | Fair | Good | Very Good | Excellent | Outstanding | |
| 1 | Are you satisfied by the current syllabus? | 1.16 | 5.81 | 7.36 | 17.44 | 68.22 | |
| 2 | Were the teaching methods used by the teachers satisfying? | 0.78 | 7.75 | 5.81 | 15.89 | 69.77 | |
| 3 | Was the syllabus completed on time? | 0.00 | 0.00 | 0.00 | 0.39 | 99.61 | |
| 4 | Are you satisfied with the participation opportunities offered by the college during academic and teaching activities? | 1.94 | 1.94 | 11.63 | 6.98 | 77.52 | |
| 5 | Are you satisfied by the resources available in the Library? | 0.00 | 1.94 | 1.55 | 1.94 | 94.57 | |
| 6 | Are you satisfied by the study materials provided by the respective subject teacher? | 0.00 | 0.00 | 0.39 | 6.20 | 93.41 | |
| 7 | Are you satisfied by the doubt solving sessions conducted by the subject teachers? | 0.00 | 0.00 | 0.00 | 3.10 | 96.90 | |
| 8 | Are you satisfied by the mentoring of teachers for the academic related issues? | 0.00 | 0.00 | 0.00 | 1.16 | 98.84 | |
| 9 | Are you satisfied by the internal assessment pattern? | 1.16 | 1.94 | 7.75 | 11.63 | 77.52 | |



- 1. Intensive coaching and doubt solving sessions was scheduled for the students with the regular lectures.
- 2. Class tests was organized for the students to assess the students in an effective manner.

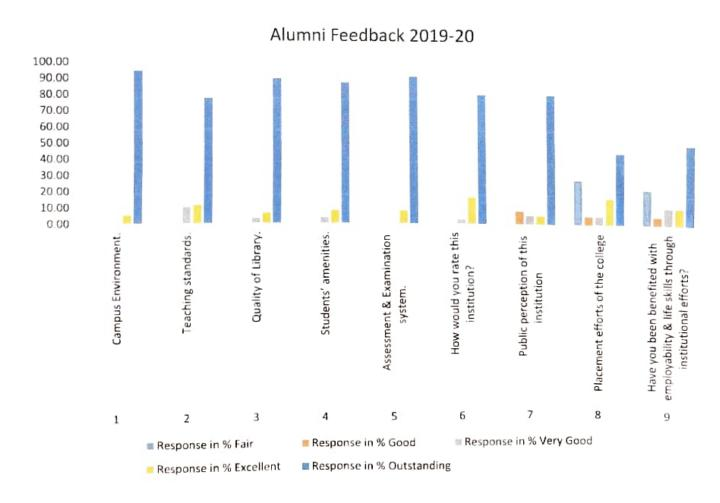
Principal A.B.V.M. Agrawal Jatiya Kosa's Ghanshyamdas Jalan College of Science, Commerce & Arts. Upper Govind Nagar, Malad-E, Mumbai-400 097.

ALUMNI FEEDBACK

Academic Year 2019-20

Feedback analysis:

| Sr. | | | | Respon | se in % | |
|-----|---|-------|------|--------------|-----------|-------------|
| No. | Evaluation Points | Fair | Good | Very Good | Excellent | Outstanding |
| 1 | Campus Environment. | 0.00 | 0.00 | 0.00 | 5.56 | 94.44 |
| 2 | Teaching standards. | 0.00 | 0.00 | 10.56 | 11.67 | 77.78 |
| 3 | Quality of Library. | 0.00 | 0.00 | 3.33 | 6.67 | 90.00 |
| 4 | Students' amenities. | 0.00 | 0.00 | 3.89 | 8.33 | 87.78 |
| 5 | Assessment & Examination system. | 0.00 | 0.00 | 0.00 | 8.33 | 91.67 |
| 6 | How would you rate this institution? | 0.00 | 0.00 | 2.78 | 16.67 | 80.56 |
| 7 | Public perception of this institution | 0.00 | 8.33 | 5.56 | 5.56 | 80.56 |
| 8 | Placement efforts of the college | 27.78 | 5.56 | 5.56 | 16.67 | 44.44 |
| 9 | Have you been benefited with employability & life skills through institutional efforts? | 22.22 | 5.56 | 11.11 | 11.11 | 50.00 |



- 1. The internal assessment of the students was done by taking class tests.
- 2. The promotion of the college was done by taking various initiatives which was decided by the Managing Committee.
- 3. More Sessions were planned to develop the Employability & Life skills of the student.

4. Placement Cell approached different companies for students' placement.

Principal

A.B.V.M. Agrawal Jatiya Kosh's Ghanshyamdas Jalan College of Science, Commerce & Arts. Upper Govind Nagar,

Malad-E, Mumbai-400 097.

STUDENTS FEEDBACK

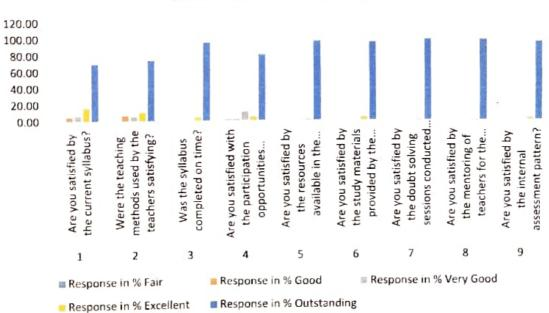
(Academic performance & Ambience of the institution)

Academic Year 2020-21

Feedback analysis:

| Sr. | | | | Respo | nse in % | |
|-----|--|------|------|--------------|-----------|-------------|
| No. | Evaluation Points | Fair | Good | Very Good | Excellent | Outstanding |
| 1 | Are you satisfied by the current syllabus? | 1.14 | 5.68 | 7.20 | 16.29 | 69.70 |
| 2 | Were the teaching methods used by the teachers satisfying? | 0.76 | 7.58 | 6.44 | 11.36 | 73.86 |
| 3 | Was the syllabus completed on time? | 0.00 | 0.00 | 0.00 | 5.30 | 94.70 |
| 4 | Are you satisfied with the participation opportunities offered by the college during academic and teaching activities? | 1.89 | 1.89 | 11.36 | 5.30 | 79.55 |
| 5 | Are you satisfied by the resources available in the Library? | 0.00 | 0.38 | 1.52 | 1.89 | 96.21 |
| 6 | Are you satisfied by the study materials provided by the respective subject teacher? | 0.00 | 0.00 | 0.38 | 4.55 | 95.08 |
| 7 | Are you satisfied by the doubt solving sessions conducted by the subject teachers? | 0.00 | 0.00 | 0.00 | 1.52 | 98.48 |
| 8 | Are you satisfied by the mentoring of teachers for the academic related issues? | 0.00 | 0.00 | 0.00 | 1.52 | 98.48 |
| 9 | Are you satisfied by the internal assessment pattern? | 0.00 | 0.00 | 0.00 | 3.79 | 96.21 |





- Students and teachers were trained for more effective online teaching-learning experience.
- 2. E-resources was made available for the students for their online studies.
- 3. The students were assessed online by giving them online tests.
- 4. The lectures were made interactive by making presentations, etc.

I/C Principal

A.B.V.M. Agrawal Jatiya Kosh's

Rejestivani Plan

G.D. Jalan College of Science, Commerce & Arts.

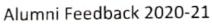


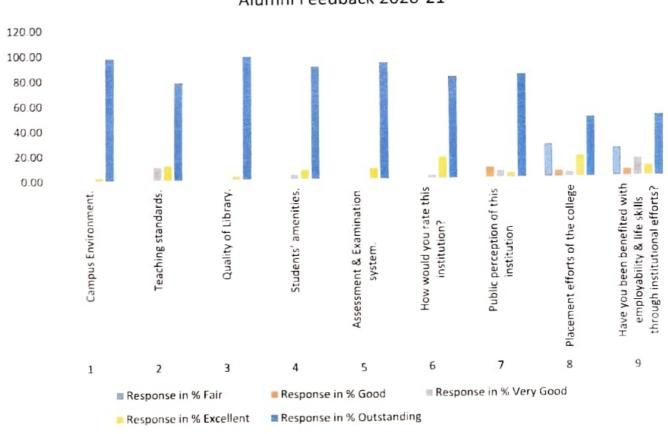
ALUMNI FEEDBACK

Academic Year 2020-21

Feedback analysis:

| Sr. No. | Evaluation Points | Response in % | | | | | | |
|------------|---|---------------|------|-----------|-----------|-------------|--|--|
| | | Fair | Good | Very Good | Excellent | Outstanding | | |
| 1 | Campus Environment. | 0.00 | 0.00 | 0.00 | 2.86 | 97.14 | | |
| 2 | Teaching standards. | 0.00 | 0.00 | 10.86 | 12.00 | 77.14 | | |
| 3 | Quality of Library. | 0.00 | 0.00 | 0.00 | 2.86 | 97.14 | | |
| 4 | Students' amenities. | 0.00 | 0.00 | 4.00 | 7.43 | 88.57 | | |
| 5 | Assessment & Examination system. | 0.00 | 0.00 | 0.00 | 8.57 | 91.43 | | |
| 6 | How would you rate this institution? | 0.00 | 0.00 | 2.86 | 17.14 | 80.00 | | |
| 7 | Public perception of this institution | 0.00 | 8.57 | 5.71 | 4.00 | 81.71 | | |
| 8 | Placement efforts of the college | 26.29 | 5.14 | 4.00 | 17.14 | 47.43 | | |
| 9 | Have you been benefited with employability & life skills through institutional efforts? | 22.86 | 5.71 | 14.29 | 8.57 | 48.57 | | |





- The internal assessment of the students was done by taking class tests and assigning projects to them.
- The promotion of the college was done by taking various initiatives which was decided by the Managing Committee.
- 3. More Sessions were planned to develop the Employability & Life skills of the student.
- 4. Placement Cell approached different companies for students' placement.

COAWAL JAIN TO SHIP OF THE PROPERTY OF THE PRO

I/C Principal

A.B.V.M. Agrawal Jatiya Kosh's

Rejostwari Pavi

G.D. Jalan College of Science, Commerce & Arts.

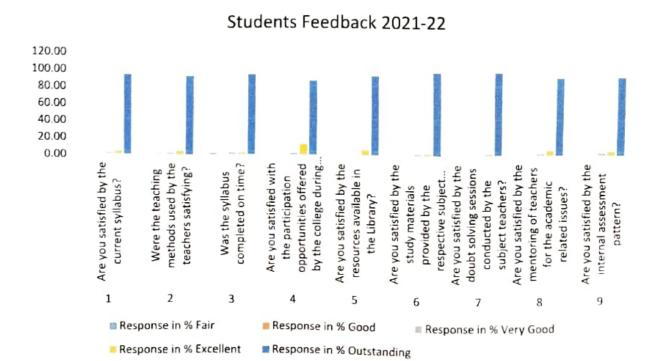
STUDENTS FEEDBACK

(Academic performance & Ambience of the institution)

Academic Year 2021-22

Feedback analysis:

| Sr. No. | | Response in % | | | | | |
|------------|--|---------------|------|--------------|-----------|-------------|--|
| | Evaluation Points | | Good | Very Good | Excellent | Outstanding | |
| 1 | Are you satisfied by the current syllabus? | 0.49 | 0.00 | 1.95 | 3.90 | 93.66 | |
| 2 | Were the teaching methods used by the teachers satisfying? | 0.00 | 1.22 | 2.44 | 4.88 | 91.46 | |
| 3 | Was the syllabus completed on time? | 1.95 | 0.49 | 2.44 | 2.44 | 92.68 | |
| 4 | Are you satisfied with the participation opportunities offered by the college during academic and teaching activities? | 0.00 | 0.00 | 2.44 | 12.20 | 85.37 | |
| 5 | Are you satisfied by the resources available in the Library? | 1.22 | 0.49 | 0.73 | 6.10 | 91.46 | |
| 6 | Are you satisfied by the study materials provided by the respective subject teacher? | 0.00 | 0.00 | 1.95 | 2.44 | 95.61 | |
| 7 | Are you satisfied by the doubt solving sessions conducted by the subject teachers? | 0.00 | 0.00 | 0.98 | 2.20 | 96.83 | |
| 8 | Are you satisfied by the mentoring of teachers for the academic related issues? | 0.00 | 0.00 | 2.44 | 6.10 | 91.46 | |
| 9 | Are you satisfied by the internal assessment pattern? | 0.00 | 0.00 | 3.17 | 4.88 | 91.95 | |



- 1. The completion of syllabus was done by enhancing the online teaching.
- 2. More number of books were ordered for new programmes in the Library.

CHAWAL JATTIAN ON SOURCE SOURC

Principal

A.B.V.M. Agrawal Jatiya Kosh's

Ghanshyamdas Jalan College of Science, Commerce & Arts.

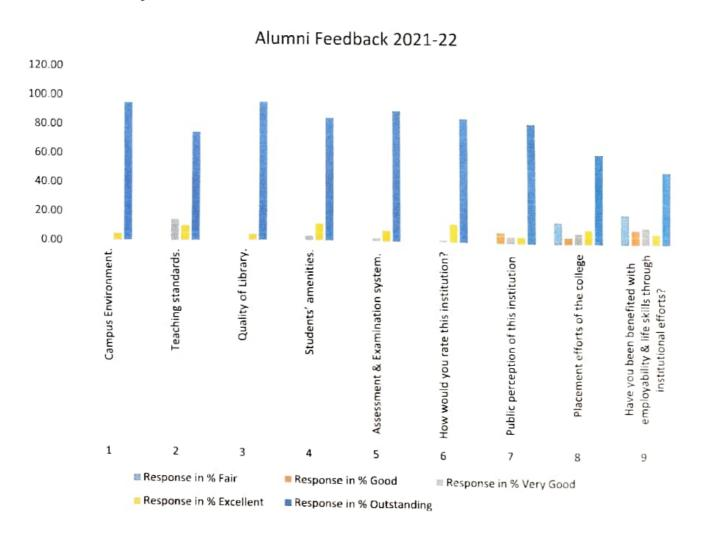
Upper Govind Nagar, Malad-E, Mumbai-400 097.

ALUMNI FEEDBACK

Academic Year 2021-22

Feedback analysis:

| Sr. No. | Evaluation Points | Response in % | | | | | | |
|------------|---|---------------|-------|-----------|-----------|-------------|--|--|
| | | Fair | Good | Very Good | Excellent | Outstanding | | |
| 1 | Campus Environment. | 0.00 | 0.00 | 0.00 | 5.13 | 94.87 | | |
| 2 | Teaching standards. | 0.00 | 0.00 | 14.87 | 10.77 | 74.36 | | |
| 3 | Quality of Library. | 0.00 | 0.00 | 0.00 | 4.62 | 95.38 | | |
| 4 | Students' amenities. | 0.00 | 0.00 | 3.59 | 11.79 | 84.62 | | |
| 5 | Assessment & Examination system. | 0.00 | 0.00 | 2.56 | 7.69 | 89.74 | | |
| 6 | How would you rate this institution? | 0.00 | 0.00 | 2.05 | 12.82 | 85.13 | | |
| 7 | Public perception of this institution | 0.00 | 7.69 | 5.13 | 5.13 | 82.05 | | |
| 8 | Placement efforts of the college | 15.38 | 5.13 | 7.69 | 10.26 | 61.54 | | |
| 9 | Have you been benefited with employability & life skills through institutional efforts? | 20.51 | 10.26 | 11.79 | 7.69 | 49.74 | | |



- 1. The online internal assessment of the students was done by taking class tests and assigning online projects/presentations to them.
- 2. The promotion of the college was done by taking various initiatives which was decided by the Managing Committee.
- 3. Online Sessions were planned to develop the Employability & Life skills of the student.

Principal Principal A.B.V.M. Agrawal Jatiya Kosh's Ghanshyamdas Jalan College of Science, Commerce & Arts.

Upper Govind Nagar, Malad-E, Mumbai-400 097.





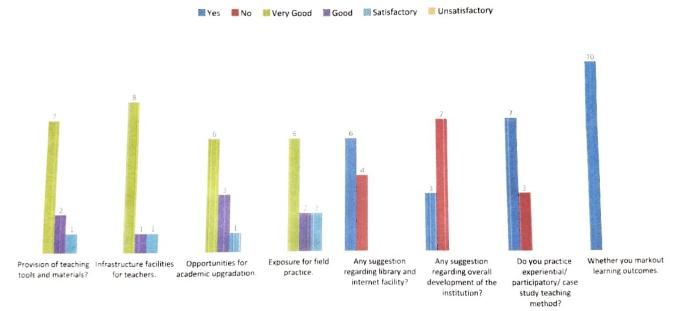
A.B.V.M. AGRAWAL JATIYA KOSH'S

GHANSHYAMDAS JALAN COLLEGE OF SCIENCE, COMMERCE & ARTS

Upper Govind Nagar, Malad (East), Mumbai - 400097

Affiliated to University of Mumbai

Academic Year: 2017-18
Teachers Feedback Analysis Report
(No. of Teachers = 10)



Principal
A.B.V.M. Agrawal Jatiya Kosh's
Ghanshyamdas Jalan College of
Science, Commerce & Arts.
Upper Govind Nagar,
Malad-E, Mumbai-400 097.

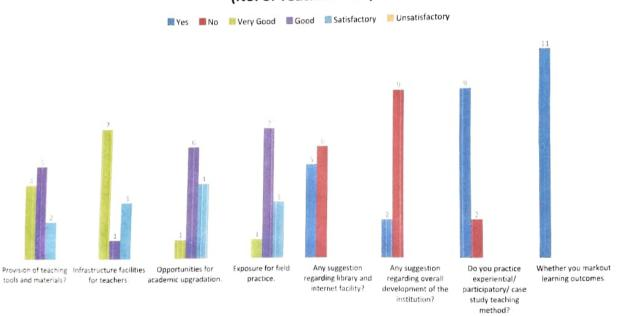


A.B.V.M. AGRAWAL JATIYA KOSH'S

GHANSHYAMDAS JALAN COLLEGE OF SCIENCE, COMMERCE & ARTS Upper Govind Nagar, Malad (East), Mumbai – 400097

Affiliated to University of Mumbai

Academic Year: 2018-19 **Teachers Feedback Analysis Report** (No. of Teachers = 11)



A.B.V.M. Agrawal Jatiya Kosh's Ghanshya .da lalan College of Science Colemnice & Arts. Lag-1 La roll Magar

N. Jan. 2 400 097.

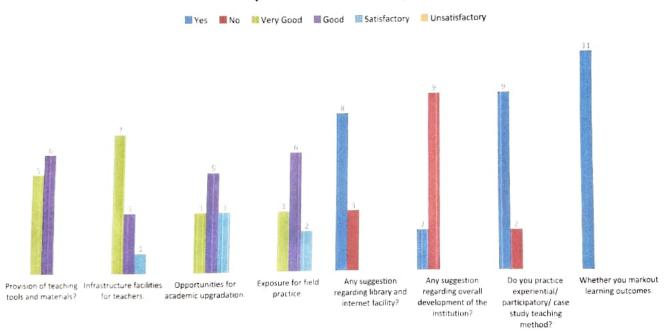


A.B.V.M. AGRAWAL JATIYA KOSH'S GHANSHYAMDAS JALAN COLLEGE OF SCIENCE, COMMERCE & ARTS

Upper Govind Nagar, Malad (East), Mumbai - 400097

Affiliated to University of Mumbar

Academic Year: 2019-20 Teachers Feedback Analysis Report (No. of Teachers = 11)



Principal

A.B.V.M. Agrawal Jatiya Kosh's

Chanshyomdae falan College of

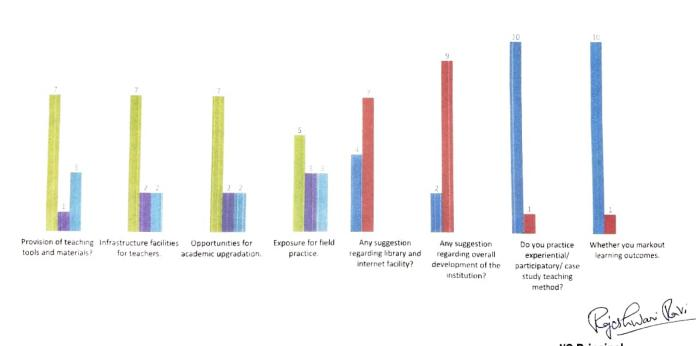


A.B.V.M. AGRAWAL JATIYA KOSH'S GHANSHYAMDAS JALAN COLLEGE OF SCIENCE, COMMERCE & ARTS

Upper Govind Nagar, Malad (East), Mumbai – 400097
Affiliated to University of Mumbai

Academic Year: 2020-21 Teachers Feedback Analysis Report (No. of Teachers = 11)





I/C Principal

A.B.V.M. Agrawal Jatiya Kosh's

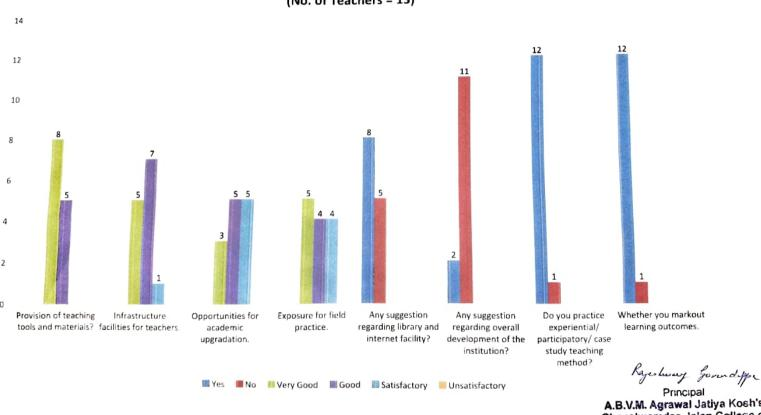
G.D. Jalan College of Science, Commerce & Arts.



A.B.V.M. AGRAWAL JATIYA KOSH'S GHANSHYAMDAS JALAN COLLEGE OF SCIENCE, COMMERCE & ARTS

Upper Govind Nagar, Malad (East), Mumbai – 400097
Affiliated to University of Mumbai

Academic Year: 2021-22 Teachers Feedback Analysis Report (No. of Teachers = 13)



Principal

A.B.V.M. Agrawal Jatiya Kosh's

Ghanshyamdas Jalan College of

Science, Commerce & Arts.

Upper Govind Nagar.

Malad-F. Mumbai-400 097.